

FLORIUM

ьу -FLEURETTE-



Go with your dreams and live in the moment.













Made in France excellence for motorhome journeys.





Made in France

100% polyester and fitted joinery 06

Assembly method and insulation **O7**

Streamlined & Stylish 08

Authentic & Elegant 16

Different & Unique 24

Your choices

Customising your motorhome

Over 55 years of history **O4**

Baxter range 10 Mayflower range 12 Wincester range 14

Migrateur range 18 Magister range 20 Discover range **22**

Upholstery 32

Overview of layouts 34

By Fleurette Constructeur

into every journey.

FLEURETTE CONSTRUCTEUR

Responsible Choises, French manufacturing.

«Continuously looking to the future, our teams carry on our company's 50 years of «Made in France» craftsmanship, from our first Super folding caravans right up to our latest 70LD low-profiles.» Our commitment has not changed since we started: "Creating high quality, premium recreational vehicles designed for the onboard wellbeing of our motorhome users." And we have delivered on our promise for over 55 years through our expertise in cuttingedge techniques combined with our hand-crafting skills, to deliver products that meet the highest expectations. Our experience and customer focus have enabled us to adapt to changing behaviours and nurture the passion for motorhomes that excites us as much as our customers.

We are committed to tackling environmental and financial challenges by improving our production methods. Our environmental impact, local production, choice of materials, energy savings and more form part of our key priorities.

+ 2,000 hours of training every year for our employees 100% of our vehicles are

fitted with EURO 6D engines to reduce their

environmental impact.

94% of our suppliers of European plywood hold PEFC certification, which guarantees sustainable forest management.

We aim to work with local partners within a radius of

20 km of our sites in order to support the regional and national economy and reduce our carbon footprint.



STRIVING TO DEVELOP WITHIN A DURABLE, HEALTHY ECOSYSTEM

Our commitment for more than 55 years,



We prefer local partners in order to support the regional and national economy, and help minimise the carbon footprint created by transporting our goods.

As part of the French Fab, which promotes French industries abroad, it is important to us that we choose suppliers who share our values and environmental concerns, and are involved

SUPPORTING THE LOCAL

ECONOMY

REDUCING OUR ENVIRONMENTAL IMPACT

We are committed to minimising the impactof our business on the planet through: our waste processing policy (from suppliers to recycling); 94% of our suppliers of European plywood holding PEFC certification which guarantees sustainable forest management; a study on introducing compactors in 2022; and support for a local association that creates hives to produce organic, healthy honey.

MODERN, ECO-FRIENDLY MANUFACTURING

This vision came into play when we increased our buildings. When we built our new plant in Benet in 2018, numerous measures were taken in terms of heating, lighting and water. Everything was done to protect natural resources.



RESPONSIBLE EMPLOYER

At FLEURETTE CONSTRUCTEUR, we are committed to the sustainability of employment and work every day to include and develop the skills of our teams. Benevolence, perseverance and commitment are the key values that inspire all of us in our missions. Today, the company is training a new generation of employees to meet the challenges of the future: innovation, transfer of know-how, etc. Recruiting alternates and setting up partnerships with schools enable us to promote our jobs and thus train young talent.

MORE ENERGY-EFFICIENT VEHICLES

- 100% LED cell lighting for a 10-fold reduction in energy consumption, which can be which is automated to adjust consumption as much as possible.
- Shower head with water saver for more autonomy.
- Polyester front and roof in our motorhomes for better insulation.
- Battery management system to monitor the remaining autonomy of the cell battery.
- Optimised dust extraction equipment for healthy air and reduced CO2 emissions into the atmosphere.



Choose Fleurette Constructeur:

the specialist in PREMIUM **FRENCH MOTORHOMES**

FLEURETTE CONSTRUCTEUR has always drawn on its meticulous manufacturing work to offer elegant motorhomes with sophisticated interiors, where a blend of the traditional, the modern and the creative make a harmonious whole. FLEURETTE CONSTRUCTEUR is one of the few companies to have its own polyester workshop and to manufacture all of its furniture and composite parts. "We have an eye for detail and high standards in terms of quality and finish. That is why we wanted our employees' skills to cover all areas, from design to assembly." Our teams hand down this unique know-how and keenly use those skills to satisfy all of our Florium by Fleurette motorhome enthusiasts.

TWO BRANDS AND TWO STYLES FOR MOTORHOME TRAVEL

Florium by Fleurette has its longstanding signature charm with welcoming woodwork and cosy

Florium has its bright styles and decisively modern touch

MODELS DESIGNED BY OUR **DESIGN OFFICE**

Using high-performance design software, our developers strive every year to bring you new layouts and ingenious designs that match your lifestyle and deliver great storage spaces.







Joinery FITTED



Today, combining industrial performance, digital order processing and artisanal craftmanship, the joinery team draws on its skills and a wide variety of processes, working together to relentlessly enrich the layouts of our motorhomes.

Two woods, two styles:

- Walnut for Discover, Magister and Migrateur.
- Cedar for Baxter, Mayflower and Wincester.



100% REINFORCED POLYESTER bodywork motorhomes



Today, FLEURETTE CONSTRUCTEUR is the only manufacturer in Europe with 100% polyester bodywork vehicles, which are produced entirely in our factory in the Vendée region.

QUALITY, DURABLE RAW MATERIALS.

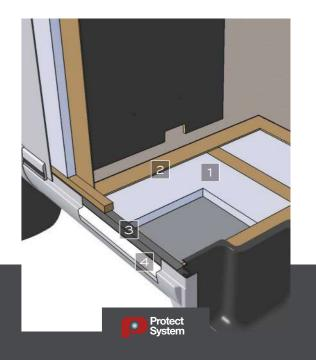
- 1/ The high-tech gel coat.
- 2/ The fiberglass lining.
- 3/ The resin matrix.

Recovery System, The only assembly method OF ITS KIND IN EUROPE



- The hood, roof and rear are attached/ affixed without drilling, by covering the sides.
- Wraparound panoramic wideangle windscreen, increased visibility for your safety.
- Lowered full-width polyester storage area on chassis extension. It is padded and heated for greater insulation.
- Flush bay improving the thermal insulation and security of your vehicle (cannot be removed from the outside).

Protect System, OPTIMAL DURABILITY and INSULATION



The insulating XPS Styrofoam (30 mm of Styrofoam either side and in the floor) is renowned for its great thermal and acoustic insulating properties, water-resistance and lightness.

The fibre composite/wood combination strengthens the structure of the walls and floor, combining the long-lasting properties of the composite with the exceptional solidity of solid

1/ Styrofoam 2/ Wooden strip **3/** Polyurethane strip

4/ Polyester

AT FLEURETTE-CONSTRUCTEUR.FR/EN/



BAXTER

THE COMPACT, FASHIONABLE LOW-PROFILE

MAYFLOWER

THE HAUTE-COUTURE LOW-PROFILE

60LG

Left-hand side bed + Living room with L-shap

<u>^</u>x4 / | x3 / | ⊗|x4



64LDF

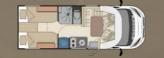
ight-hand side bed Face-to-face living room

<u>4</u>x4 / ₹x3 / †©|x4



65LJG

Twin beds + Living room with L-shaped bench seat



68LM

Central bed + Living room with L-shaped bench seat

67LO

Lounge with storage area + 150 cm electric drop-down

<u>Å</u>x4/3 / ₹x4 / ¶©¦x6



70LMF

Central bed + Face-to-face living room + Electric drop-down single



70LD

Right-hand side bed + Face-to-face living room

<u>4</u>x5 / ₹x5 / ₹©{x7



74LMF

Central bed + Face-to-face living room + Electric drop-down double bed (Option)



WINCESTER

ANGE

PREMIUM A-CLASS

not supplied

71LMF

Central bed + Face-to-face living room

<u>Å</u>x4/3 / ₹x4 / †©¦x4



74LJG

Twin beds over garage
+ Face-to-face living room

<u>Å</u>x3/4 / ₹x4 / †©¦x6



75LMF

Height-adjustable central bed +Face-to-face living room

<u>^</u>x4/3 / | x4 / | ∞| x6



11



6



^{2 /} Kitchen 70LD







- 3 / Front Drop-down bed
- 4 / Kitchen 71LMF
- 5 / Large storage area on 75LMF (optional on 71LMF)

WINCESTER RANGE



Get away from it all and rediscover the inner you.

An invitation to travel with FLORIUM =

MIGRATEUR

RANGE

THE ULTRA-COMPACT LOW-PROFILE

MAGISTER

RANGE

THE ULTRA-SPACIOUS LOW-PROFILE

olied

60LG

Left-hand side bed + Living room with L-shaped



64LDF

Right-hand side bed + Face-to-face living room

<u>4</u>x4 / x3 / | x4



65LJG

Twin beds + Living room with L-shaped bench seat

<u>▲</u>x4 / 🛮 x3 / ¶◎ | x4



68LM

Central bed + Living room with L-shaped bench seat

<u>▲</u>x4 / 2x3 / 101x4



ot supplied

67LO

Lounge with storage area + 150 cm electric drop-down double bed



70LMF

Central bed + Face-to-face living room + Electric drop-down single bed (Ontion)

<u>Å</u>x4/3 / x3 4 optional / ||○|x5



70LD

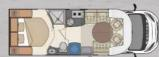
Right-hand side bed + Face-to-face living room

<u>^</u>x5 / |x5 / ||⊙|x7



74LMF

Central bed + Face-to-face living room + Electric drop-down double bed (Option)



DISCUVER

RANGE

THE ULTRA-SPACIOUS LOW-PROFILE

V not supplied

71LMF

Central bed + Face-to-face living room

<u>Å</u>x4/3 / ☐x4 / ∜○ |x4



74LJG

Twin beds over garage + Face-to-face living room



75LMF

Height-adjustable central bed +Face-to-face living room





FLORIUM



- 1 / Living room 68LM / 65LJG beige/perle upholstery 3 / Kitchen 68LM / 65LJG
- 2 / Bathroom 68LM / 65LJG 4 / Bedroom 68LM











Alcohol abuse is dangerous to health. To be consumed in moderate quantities.

- 1 / Living room 75LMF Emocuir 55 edition upholstery
- 2 / Bedroom 75LMF
- 3 / Bathroom 75LMF
- 4 / Bedroom 74LJG
- 5 / Kitchen 75LMF









55 SHADES reflecting 55 YEARS of history, creating real pleasure in the motorhome.





RANGE

THE ULTRA-SPACIOUS LOW-PROFILE

DISCUVER RANGE

THE ULTRA-SPACIOUS LOW-PROFILE

70LMF

- Black alloy rims
- ■Truma 4 EH heating
- Edition 55 Emocuir leather upholsterv
- Edition 55 silkscreen print



74LMF

- Floral fragrance Frangipani
- ■Truma 6 EH heating
- Edition 55 Emocuir leather upholstery ■Edition 55 silkscreen print



71LMF

- ■Truma 6 EH heating ■ Edition 55 Emocuir leather
- upholstery
- Edition 55 silkscreen print
- Leather-covered gear knob and



74LJG

- ■Truma 6 EH heating ■ Edition 55 Emocuir leather
- upholstery
- Edition 55 silkscreen print
- Edition 55 silkscreen print ■ Leather-covered gear knob and



steering wheel with controls <u>4</u>x4/3 / | x4 / | | x6

■ Edition 55 Emocuir leather

75LMF

■Truma 6 EH heating





- 1 / Living room Magister 74LMF Emocuir 55 edition upholstery
- 2 / Living room Magister 74LMF Living room Magister 74LMF -Emocuir 55 edition upholstery
- 3 / Kitchen Discover 75LMF / 74LJG 55 edition





SPECIFICATIONS

 * Weight and sizes (estimated basic configuration) subject to +/-5% tolerance / 16» rims = + 4 cm

					NOT ILLS					CLASSI	-
BIMENSIONS AND WEIGHT		MIGRATEUR	/ BAXTE	R	M	AGISTER /	MAYFLOW	ER	DISCO	VER / WIN	CESTER
DIMENSIONS AND WEIGHT	60LG	64LDF	65LJG	68LM	67LO	70LMF	70LD	74LMF	71LMF	74LJG	75LMF
Overall Length (m) +/-5 %	5,99	6,47	6,59	6,85	6,77	6,97	6,97	7,38	7,19	7,49	7,49
Overall width (m) without rear view mirrors opened +/-5 %	2,23	2,23	2,23	2,23	2,34	2,34	2,34	2,34	2,30	2,30	2,30
Overall Height (m) +/-5 %	2,70	2,70	2,70	2,70	2,78	2,78 on Mayflower 2,82 on Magister 55	2,78	2,78 on Mayflower 2,82 on Magister 55	2,88	2,88	2,88
MTPLM (Gross vehicle weight, kg)	3500	3500	3500	3500	3500	3500	3500	3500	3500	3500	3500
MIRO (Unladen weight, kg) +/-5 %	2834	2876	2888	2929	3083	3078	N/D	3098	3086	3180	3134
Travel places	4	4	4	4	4/3 depending on the configuration	4 / 3 depending on the configuration	5 / 4 depending on the configuration	4/3 depending on the configuration	4 / 3 depending on the configuration	4 / 3 depending on the configuration	4 / 3 depending on the configuration
Eating places	4	4	4	4	6	5	7	5	4	6	6
Sleeping places	3	3 / 5(O) on POP	3	3	4	3 (S) / 4 (O)	5	3 (S) / 4 (O)	4	4	4

SERVICES AND AUTONOMY		MIGRATEU	R / BAXTE	R		MAGISTER / I	MAYFLO	WER	DISCO	CESTER	
SERVICES AND AUTONOMY	60LG	64LDF	65LJG	68LM	67LO	70LMF	70LD	74LMF	71LMF	74LJG	75LMF
Gas locker for 1 bottle 13 KG	S	-	-	-	-	-	-	-	-	-	-
Gas locker for 2 bottles 2 X 13 KG	-	S	S	S	S	S	S	S	S	S	S
DUO CONTROL CS enables you to travel while using the gas heating	0	0	0	0	0	0	0	0	S	S	S
Fresh water frostprotected (L)	120	120	120	120	120	120 / 20*	120 / 20*	120 / 20*	205 / 20*	205 / 20*	205 / 20*
Waste water frostprotected (L)	119	119	119	119	119	119	119	119	125	125	125
Manual waste water drainage system	S	S	S	S	S	S	S	S	-	-	-
Electrical waste water drainage system	-	-	-	-	-	-	-	-	S	S	S
Truma Combi 4 with 10 L boiler	S	S	S	S	S	S	S	-	-	-	-
Truma Combi 4 ED with 10 L boiler	0	-	-	-	-	-	-	-	-	-	-
Truma Combi 6 with 10 L boiler	-	-	-	-	-	-	-	S except Magister 55	S except Discover 55	S except Discover 55	S except Discover 50
Truma Combi EH with 10 L boiler	0	0	0	0	0	(S) on Magister 55 (O) on Mayflower	0	(S) on Magister 55 (O) on Mayflower	(S) on Discover 55 (O) on Winceste	(S) on Discover 55 er (O) on Winceste	(S) on Discover 5 er (O) on Wince
Pre-wiring for TV and loud speakers	S	S	S	S	S	S	S	S	S	S	S
Pre-wiring for reversing camera	0	0	0	0	0	0	0	0	S	S	S
220 V socket - 12 V socket - TV socket	S	S	S	S	S	S	S	S	S	S	S
100 Ah semi stationary auxillary battery	1	1	1	1	1	1	1	1	1	1	1
Charger transformer with separation coupler	S	S	S	S	S	S	S	S	S	S	S
LCD control panel (water, battery, inside and outside temperature)	S	S	S	S	S	S	S	S	S	S	S
LED lighting above the cell door	S	S	S	S	S	S	S	S	S	S	S
LICO post		0	0	0	0	0	0	0	0		0

*20-litre calibration valve: to minimise the effect on the original payload

		MIGRATEU	R / BAXTE	R	М	AGISTER /	MAYFLOW	DISCOVER / WINCESTER			
STANDARD BASE	60LG	64LDF	65LJG	68LM	67LO	70LMF	70LD	74LMF	71LMF	74LJG	75LMF
Fiat®	0	0	0	0	S	\$	S	S	S	S	S
Peugeot®		S	S	S	0	0	0	0	_		
AL-KO chassis		_	_	-	_	-		_	S	S	S
Tax power (HP) - France ONLY	7	7	7	7	7	7	7	7	7	7	7
Maximum power (Kw CEE)	85	85	85	85	103	103	103	103	103	103	103
DIN power (H.P.)	140	140	140	140	140	140	140	140	140	140	140
Maximum torque (Nm)	340	340	340	340	350	350	350	350	350	350	350
Gearbox (number of gears)	6	6	6	6	6	6	6	6	6	6	6
Total admissible vehicule weight (Kg)	0 / 5500 depending on the options	0 / 5500 depending on the options	0 / 5500 depending on the options	0 / 5500 depending on the options	0 / 5500	0 / 5500					
Wheelbase (mm)	3450	3800	3800	3800	4035	4035	4035	4035	4035	4300	4300
Front overhang (mm)	948	948	948	948	948	948	948	948	960	960	960
Back overhang (mm)	1590	1728	1848	2100	1789	1989	1989	2399	2200	2235	2235
Frame Fiat®: Fuel tank capacity (L)	75 / 19	75 / 19	75 / 19	75 / 19	75 / 19	75 / 19	75 / 19	75 / 19	75 / 19	75 / 19	75 / 19
Frame Peugeot®: Fuel tank capacity (L)	90 / 22	90 / 22	90 / 22	90 / 22	90 / 22	90 / 22	90 / 22	90 / 22	-	-	-
Eco Pack	S	S	S	S	S	S	S	S	S	S	S
Speed regulator and cruise control	S	S	S	S	S	S	S	S	S	S	S
Cab air conditioning	S	S	S	S	S	S	S	S	S	S	S
Electric windows	S	S	S	S	S	S	S	S	S	S	S
Electric side mirrors	0	0	0	0	0	0	0	0	S	S	S
Tinted windscreen and windows	S	S	S	S	S	S	S	S	S	S	S
Remote controlled central locking (including cell door)	S	S	S	S	S	S	S	S	S	S	S
Driver's airbag	S	S	S	S	S	S	S	S	S	S	S
SRA immobiliser system	S	S	S	S	S	S	S	S	S	S	S
ABS braking	S	S	S	S	S	S	S	S	S	S	S
Radio CD-MP3-USB Bluetooth-DAB+	0	0	0	0	0	0	0	0	-	-	-
eq:Multimedia-Double Din screen with wide angle rear view camera - USB - Bluetooth - DAB+.	-	-	-	-	-	-	-	-	S	S	S
Rearview camera	0	0	0	0	0	0	0	0	0	0	0
Led front lights	-	-	-	-	-	-	-	-	S	S	S
Captain Chair swivelling driver's and passenger chair with 2 armrests	S	S	S	S	S	S	S	S	S	S	S
Cab seatcovers to match cabin trim	S	S	S	S	S	S	S	S	S	S	S
Fitted carpet in the cab	S	S	S	S	S	S	S	S	S	S	S
Puncture repair kit	S	S	S	S	S	S	S	S	S	S	S
Alloy wheels	0	0	0	0	0	(S) on Magister 55 (O) on Mayflower	0	(\$) on Magister 55 (O) on Mayflower	S	S	S

Accessories fitted as an option or by the dealer are not included in the calculation of the unladen weight of motorhomes.

				/ 1, 1,						1, 7 - 2, 2	
PACKS	MIGRATEUR / BAXTER					MAGISTER / MAYFLOWER DISCOVER / W					
PACKS	60LG	64LDF	65LJG	68LM	67LO	70LMF	70LD	74LMF	71LMF	74LJG	75LMF
Comfort Pack: Hartal cell door with flyscreen, Remis front windscreen	0	0	0	0	0	0	0	0	-	-	-
Optimum Pack : Alde central heating, Heavy chassis 40H, engine Fiat® 2,2 Multijet 180 HP	-	-	-	-	-	-	-	-	-	0	0
Pack Techn'home : Converter 2000w, Nespresso coffee machine, 1 Lithium battery 150Ah, dimmer switch	-	-	-	-	-	-	-	-	0	0	0
Hight Navision Pack: Pioneer mulitmedia GPS + reversing camera - Separated Loudspeakers and Tweeter	0	0	0	0	0	0	0	0	0	0	0

ENGINES		MIGRATEU	R / BAXTE	R	M	AGISTER /	DISCO	DISCOVER / WINCESTER			
ENGINES	60LG	64LDF	65LJG	68LM	67LO	70LMF	70LD	74LMF	71LMF	74LJG	75LMF
Chassis Peugeot® 140 HP	S	S	S	S	0	0	0	0	-	-	-
Chassis Fiat® 140 HP	0	0	0	0	S	S	S	S	S	S	S
Chassis Fiat® 140 HP Automatic gearbox	0	0	0	0	0	0	0	0	0	0	0
Chassis Peugeot® 165 HP	0	0	0	0	0	0	0	0	-	-	-
Chassis Fiat®: 180 HP	-	-	-	-	0	0	0	0	0	0	0
Chassis Fiat®: 180 HP Automatic gearbox	-	0	0	0	0	0	0	0	0	0	0

CELL FOUNDMENTS		MIGRATEU	R / BAXTE	R	M	AGISTER /	MAYFLOW	ER	DISCO	VER / WIN	CESTER
CELL EQUIPMENTS	60LG	64LDF	65LJG	68LM	67LO	70LMF	70LD	74LMF	71LMF	74LJG	75LMF
145 L AES refridgerator with frozen food compartment	S	S	S	S	S	S	S	S	S	S	S
Extractor hood with side extraction	0	0	0	0	0	0	0	0	S	S	S
Stainless steel 2-burner hob with glass cover 2 x 1500W	S	S	S	S	S	S	S	S	S	S	S
Stainless steel	S	S	S	S	S	S	S	S	S	S	S
Kitchen mixer tap	S	S	S	S	S	S	S	S	S	S	S
Bottle racks	S	S	-	-	-	-	-	-	S	S	S
Central table with extension	-	-	-	-	S	S	S	S	S	S	S
Bathroom with shower cabinet	S	S	S	S	S	S	S	S	S	S	S
Brass-chromed washbasin and shower	S	S	S	S	S	S	S	S	S	S	S
Telescopic towel rail	S	S	S	S	S	S	S	S	S	S	S
Curtain panels, nettings, bed cover, tartan rug on middle bed only	0	0	0	0	0	0	0	0	S	S	S
Opening, double glazed windows with anti UV-treatment	S	S	S	S	S	S	S	S	S	S	S

	*	MIGRATEU	UR / BAXTER	R	M	AGISTER /	MAYFLOW	/ER	DISCO	OVER / WING	CESTER
CELL EQUIPMENTS	60LG	64LDF	65LJG	68LM	67LO	70LMF	70LD	74LMF	71LMF	74LJG	75LMF
Blind and flyscreen on all the windows	S	S	S	S	S	S	S	S	S	S	S
Privacy store	X/2 - /		-		-	-	-	-	S	S	S
Sliding window with bling and flyscreen on the cell door	0	0	0	0	0	0	0	0	S	S	S
Cell door XL	-	S	-	-	S	-	S	-	S	S	S
Flyscreen on the cell door	0	0	0	0	0	0	0	0	S	S	S
Folded cab blinds	0	0	0	0	0	0	0	0	S	S	S
Bed with slatted frame and Evoluflex type high-density mattress	S	S	S	S	S	S	S	S	S	S	S
Rear bed dimensions	1920 x 1300	1920 x 1300	1940 x 800 (x2)	1900 x 1400	-	1900 x 1500	1350 x 1950	1900 x 1500	1900 x 1500	800 x 2000 (x2)	1900 x 1500
Front bed dimensions	1900 x 690	1900 x 800	1900 x 900	1900 x 900	1900 x 1500	(O) 1900 x 1100	1900 x 1300	(O) 1900 x 1300	1850 x 1350	1850 x 1350	1850 x 1350
Front lounge converts to a bed with a telescopic table foot	0	0	0	0	S	0	S	0	-	-	
Drop-down bed for 2 persons with slatted frame		-	-		S	0	S	0	S	S	S
Rigid bedroom partition		-	-		-	S	-	S	S	S	S
Curtain bedroom partition		S	S	S	-	-	S	-	-		
TV bracket	1	1	1	1	1	1	1	1	1	1	1
Wardrobe	1	1	1	2	2	2	2	2	2	2	2
Storage compartment under the bed	S	S	S		-	S	S	S	S	S	S
Inside storage compartment in the double floor		- 1	-		-	-	-	-	S	S	S
External access to the double floor	-	-	-	-	-	-	-	-	S	S	S
Electric stepladder		- 1	-	-	-	-	-	-	S	S	S
Skylight with blind and flyscreen	S	S	S	S	S	S	S	S	S	S	S
Garage doors (in cm)	H41 x L70	H41 x L95	H91 x L70 H 56 x L58	H79 x L70 H 64 x L81	H114 x L55 H68 x L63	H80 x L70 H68 x L63	H48 x L106	H114 x L70 H68 x L63	H95 x L79 H80 x L85	H114 x L79 H95 x L79	H114 x L79 H95 x L79
Garage storage volume (in liters)	700	900	1800	1200	2000	(O) 1700 / 2100	900	1800 to 2200	(O) 2300 / 2700	3100	2300 to 2700
Electrical bed adjustment	-	-	-		S	0	-	S	0	-	S
POP: Lift roof	-	0	-	-	-	-	-	-	-	-	
Under-floor garage compartment in polyester	-	-	S	S	S	S	S	S	S	S	S
Body work in polyester	S	S	S	S	S	S	S	S	S	S	S
Styrofoam insulation, 30 mm thick ceiling and floor side	S	S	S	S	S	S	S	S	S	S	S
Sturdy wood/composite structure	S	S	S	S	S	S	S	S	S	S	S
Under floor with polyester Protect System	S	S	S	S	S	S	S	S	S	S	S
Polyester skin on the roof with greater resistance to bad weather	S	S	S	S	S	S	S	S	S	S	S
Roof deck	0	0	0	0	0	0	0	0	S	S	S
2 points safety belt	-	1			-	1	-	-	1 depending on the configuration	-	
							2 / 3 depending		1 / 2 depending	1 / 2 depen	

Height-adjustable 3-point safety belts

Accessories fitted as an option or by the dealer are not included in the calculation of the unladen weight of motorhomes.

A-CLASSES

on the on the configuration

CUSTOMIZING

MY INTERIOR

has never been so easy...



Because your second home should be as comfortable as your first, we offer you resolutely modern and fashionable style, placing your

By choosing the fabric for your bench seats and cushions, you can create a cocooning atmosphere, in your style.









BEIGE & STARLIGHT

BEIGE & DAMAS

GREY & PERLE

BEIGE & ETNA

14 POSSIBLE COMBINATIONS

FOR A STYLE THAT RESEMBLES YOU, ALWAYS WITH CLASS!

Choose I the seating and cushion fabric



Choose the seat back fabric



YOU CAN ALSO CHOOSE LEATHER FOR YOUR LIVING ROOM**



Ivory 100% full-grain leather



EMOCUIR LEATHER UPHOLSTERY 55 EDITION

Only available for models: Magister 70 LMF and 74 LMF, Discover 71 LMF, 74 LJG and 75 LMF.



COMFORT AND DESIGN

for your daily well-being.



TOUCHSCREEN-CONTROLLED **HEATING FOR YOUR** MOTORHOME

Touch screen-controlled heating for your motorhome Truma Combi Heating owes its success to the fact that it is compact, effective and reliable. It combines hot water and heating in a single piece of equipment. Every year, Truma redevelops its systems to remain the most innovative brand in Germany.

- Operates on gas and electricity (as an optional extra*).
- Air and water are heated with 97% efficiency using 1800W electric resistance heating.
- Collision sensor that cuts the gas in the event of an accident.
- Exists in two systems, Combi 4 E (4000 W), Combi 6 E (6900 W). The Truma EH makes it possible to use the heating on 220V.

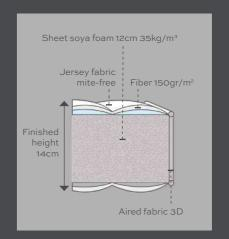


LUXURY BEDDING

Sleep is essential to your health and wellbeing, which is why we want you to be as comfortable as possible. All of our mattresses are made from 35kg/m² density soy-based Evoluflex foam and sit on a slat base.

BENEFITS:

- ■12 cm highly durable foam panel
- ■150 g/m² hypoallergenic fibre
- ■anti-acarid jersey equipment on both sides of the bed
- adapts to your morphology



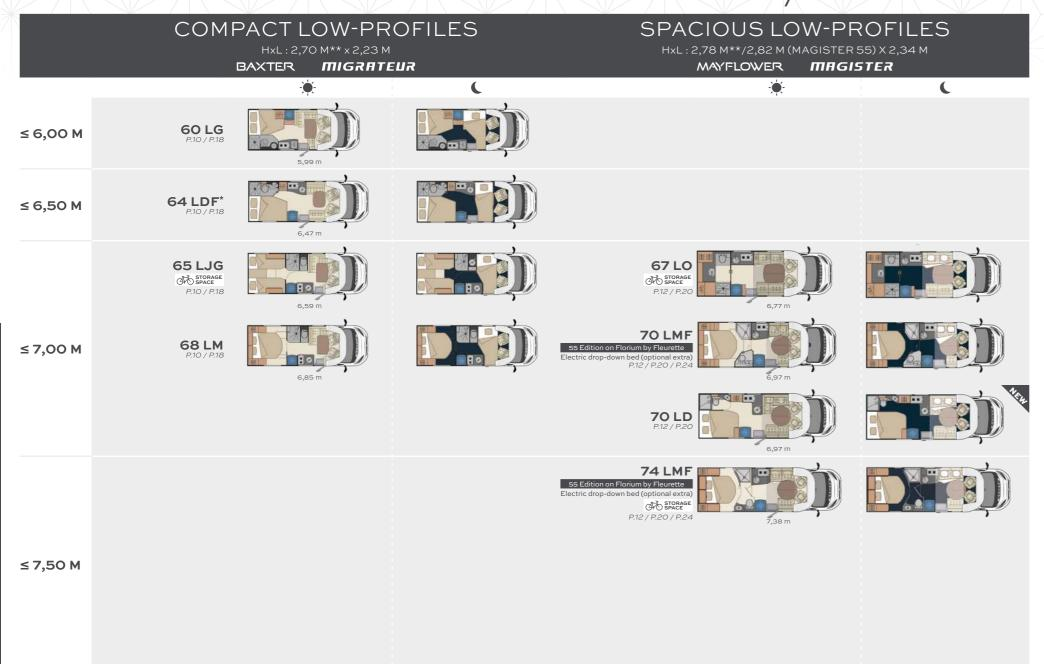
STUNNING FURNITURE with spacious integrated storage



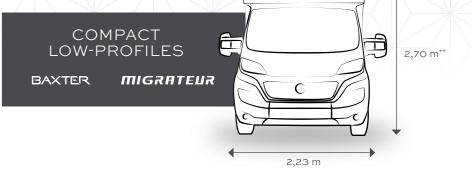


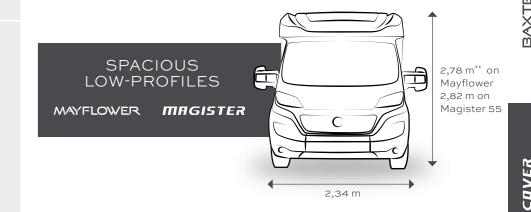


CHOOSE the MOTORHOME that resembles you














*Increased height with the pop-up roof option (POP)

**With 15" rims, excluding fittings

***Excluding fittings

TV not supplied

OUR PARTNER DEALERS

IN FRANCE:

- 06 Mistral Camping-Cars
- 11 TPL Narbonne
- 11 TPL Castelnaudary
- 13 TPL Aubagne
- 14 Horizon Caen
- 16 Remy Frères
- L.D.L La Rochelle
- Solyne
- Jacqueline Plénée Jugon
- Andrieux Camping-Cars
- Horizon Evreux
- 29 Bonjour Caravaning
- TPL Nîmes
- 31 TPL Toulouse
- 33 Horizon Bordeaux
- 33 Horizon Peujard
- 34 TPL Montpellier
- 35 YPOCAMP Ouest Evasion
- Camping-Cars de Touraine
- Alpes Evasion 38
- Juraloisir
- YPOCAMP Loisirs 40
- 42 Loisirs Concept
- 43 Velay loisirs
- 44 Caravaning Central Nantes
- 3CF Camping-Car Centre France Loisireo Agen
- Sosson Evasion
- 56 SLC 56
- 59 Lestringuez Seclin
- 59 Lestringuez Beauvois-en-Cambresis
- 60 CLC Wattellier Loisirs
- 62 Caravan'Or Béthunes
- 63 Evasion 63
- ABC Idylcar Tarbes
- Loisirs Camping-Cars
- Camping-Car 69
- Camping-cars du Mans
- 74 Isacar Loisirs
- Caravane Service Jousse
- **Brousse Loisirs**
- Var Camping-cars
- 84 TPL Sorgues
- 85 L.D.L Benet
- 85 L.D.L La Roche-sur-Yon
- 86 Vienne Aventure

ABROAD:

Germany LA MARCA Landsberg am Lech Germany REISEMOBILE HARTMANN Lünen Belgium CAMPERDISIAC Manage Belgium CTM MOTORHOMES Maldegem Belgium CTM MOTORHOMES Berlaar Spain NAUTICARAVAN San Boi de Llobregat Spain AUTOCARAVANAS BURGOS Burgos United Kingdom WANDAHOME SOUTH CAVE South Cave Switzerland GARAGE DU CHATEAU Cornaux



EXCELLENT SERVICE QUALITY

for purchases made with complete peace of mind

FLEURETTE ASSISTANCE:



24 hours a day, 7 days a week, in France, abroad or at home, a team of trained on-line motorhome troubleshooting and assistance engineers are available to reassure you and assist you whatever happens.

Services free-of-charge in the 1st year for all new Fleurette* and Florium* motorhomes

*After 12 months, you will be asked if you wish to continue the service For more information, contact +33 3 29 29 85 85

To find out more about our assistance service, visit www.fleurette-florium.fr/en

WARRANTY AND SERVICES:



All the materials in contact with the exterior are rot-resistant and create a watertight shield that enables us to offer you a 5-year watertightness warranty, including 3 years without follow-up inspection. To ensure that this quarantee is as effective as possible during these 5 years, a watertightness check will be requested at the start of the 4th and 5th year.

STAY IN CONTACT



www.fleurette-florium.fr/en www.fleurette-constructeur.fr







Some models presented in this catalogue may be shown with optional equipment. Non-contractual photos: stylistic elements, décor and accessories not included. Since part of FLEURETTE CONSTRUCTEUR production is intended for export, the technical characteristics of the models may vary from one country to another; for an exact definition of the models marketed, please consult your dealer. FLEURETTE CONSTRUCTEUR reserves the right to make modifications to its models without notice. Despite the care taken in the production of this catalogue, it cannot be taken as a contractual document

Weights and sizes: +/-5%